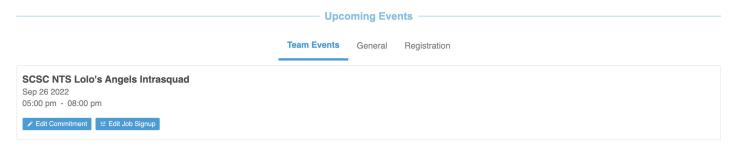
SARPY COUNTY SWIM CLUB How to Sign Up for Volunteer Positions

Step 1

Go to the team website at www.sarpycountyswimclub.com and login to your SCSC TeamUnify account.

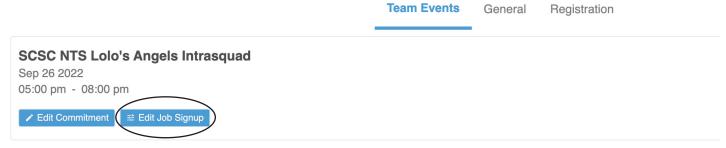
Step 2

Scroll down to the 'Upcoming Events' section.



Step 3

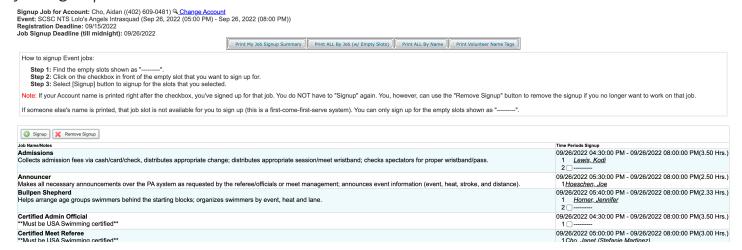
Select 'Edit Job Signup' to view and signup for that meet/event.



Step 4


You will now be able to view all available positions.

Note: Some positions require certification or training. Please be sure to double check before you sign up.



Step 5

Once you determine what position/slot you would like to volunteer for, click the check box for that slot.



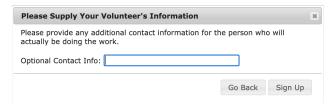
Step 6

Click the 'signup' button at the top of the page.



Step 7

You will then be prompted to add a name/phone number. It is recommended if the primary account holder is not filling the position, you fill this out.



Step 8

You will then see your name in bold next to that position.

 Certified Admin Official
 09/26/2022 04:30:00 PM - 09/26/2022 08:00:00 PM(3.50 Hrs.)

 Must be USA Swimming certified
 1 □ Cho. Aidan

Questions?

Contact SCSC Team Administrator, Janet Cho, at janet@sarpycountyswimclub.com